WSIB's Health and Safety Excellence program Predictability and Rebate Calculation



How to estimate your potential rebate

You need to know:

Estimate of annual WSIB premiums

Predictability

Number of topics you want to implement



Rebate minimum and maximum:

- Minimum of \$1,000 per completed topic, up to a maximum of 75% of your total annual premiums
- Maximum of \$50,000 per completed topic



How to estimate your potential rebate

You need to know:

*Estimate of annual WSIB premiums

Predictability

Number of topics you want to implement

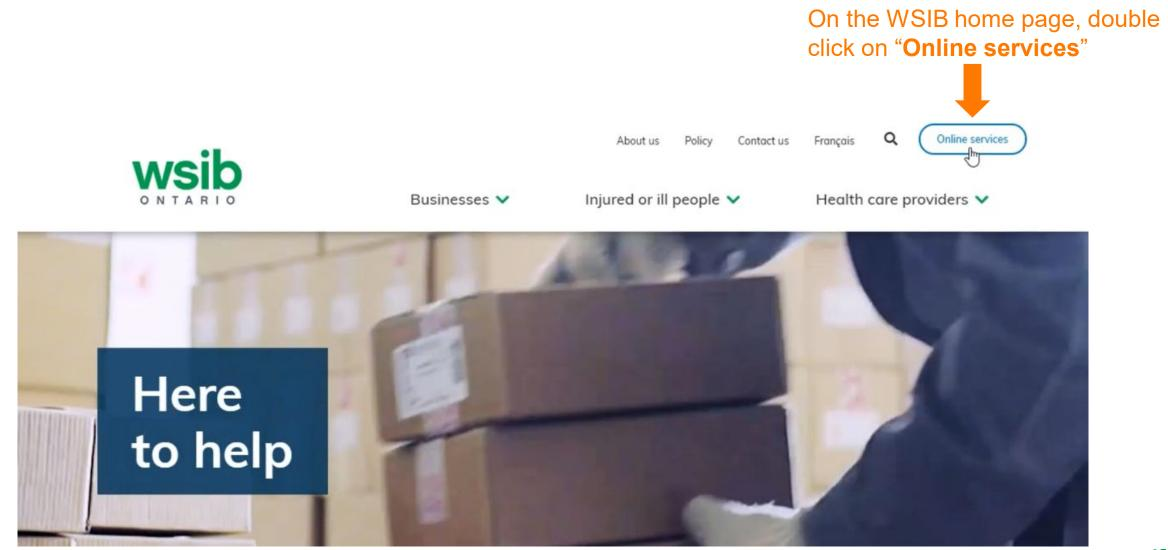
Under the 2020 premium rate-setting model, you will be assigned a predictability (the degree to which your claims experience and insurable earnings impact your premium rate).

If your predictability is greater than 20% you will receive 1.4% per topic

If your predictability is equal to or less than 20% you will receive 2% per topic

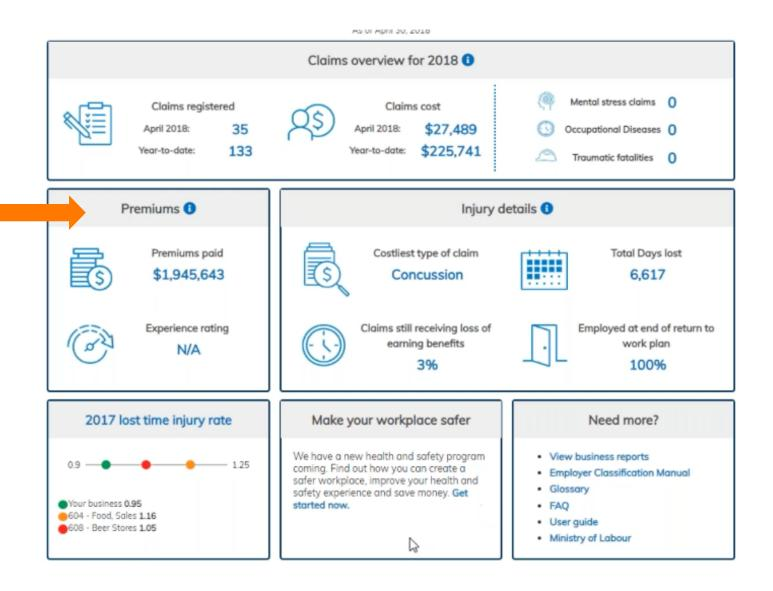
*When the rebate is calculated, annual premiums from the previous calendar year will be used.







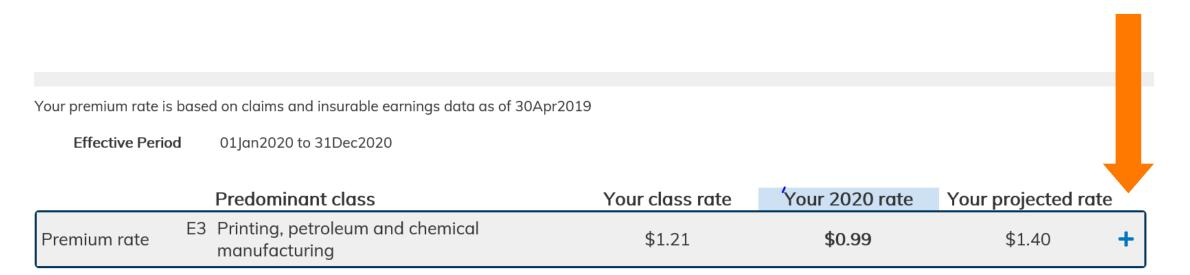
After you log in, Click on the "**Premiums**" tab on your dashboard





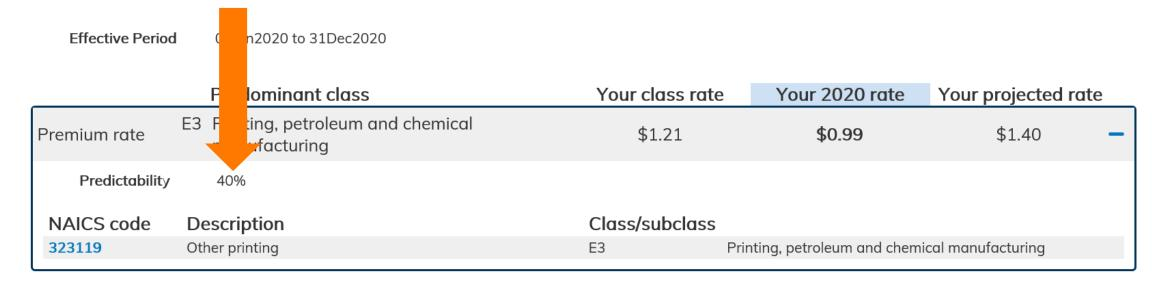
	ONTARIO COMPUSS							
	Dashboard	Claims overview	Injury details	Premiums	Health and safety	Need more?		
Click on the	Premiums As of April 30, 2018							
"2020 rates now	2020 rates now available							
available"	Current Year - 2018							
	Classificat	on Premium rate	Insurable Earnings	Premium		Reporting frequency	0	Experience rating
	5222-00	0 \$2.27	\$27,245,618.94	\$618,475.5	5 ₩Ξ	Monthly	22	N/A
	6023-00		\$39,974,910.85	\$1,327,167.0			IP	
		Total	\$67,220,529.79	\$1,945,642.5	59			
	History							
	Premiums	5						

Click on the + sign to expand the section



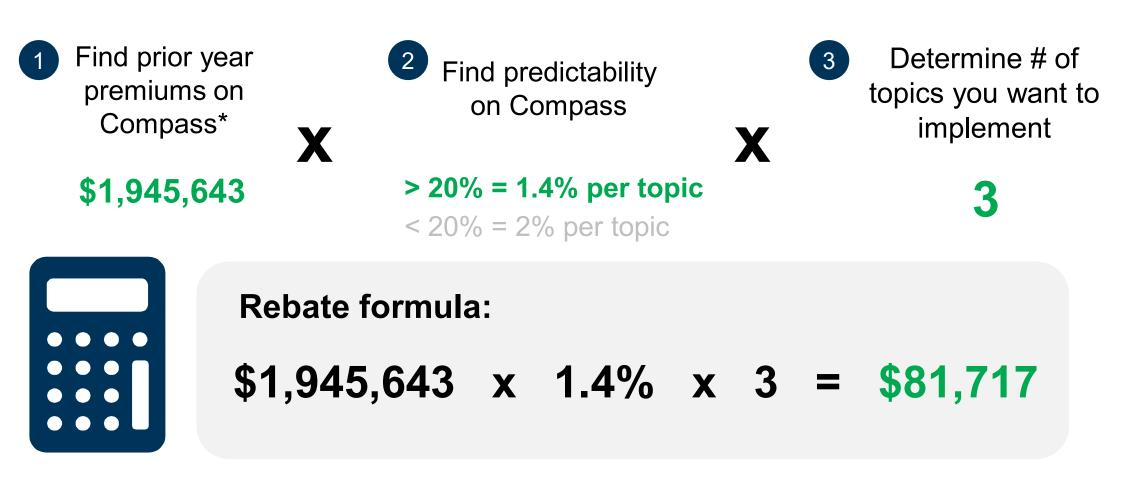


Your **predictability** will appear as below





How to estimate your potential rebate I Example



*When the rebate is calculated, annual premiums from the previous calendar year will be used.

